

# Connections of the Project Lesson Study for VET to the Hungarian VET policy developments



## Initial Vocational Education and Training

Vision

- Master of their own field of profession
- Attractive, flexible, inspiring learning and training environment.
- "Good school"

Mission

Resilience, awareness, cooperation





### Strategic indicators in IVET

Attractive, flexible, inspiring learning environment, trainers of high professional level, motivated pupils.

### Goal

### **Main indicators**

### **Sub indicators**

IVET levels up in its system to the world's best systems

Number of ,Champion' VET Schools

- Rate of Higher Education enrolment (from IVET)
- Employment skills match
- Mobility rate

All young people under 35 having at least 7 VET qualification by 2030

Wage advantage of VET Qualified
Population

- LM advantage of Technicians graduates
- Employment rate of IVET graduates
- Enrolment rate of graduates of Workshop School

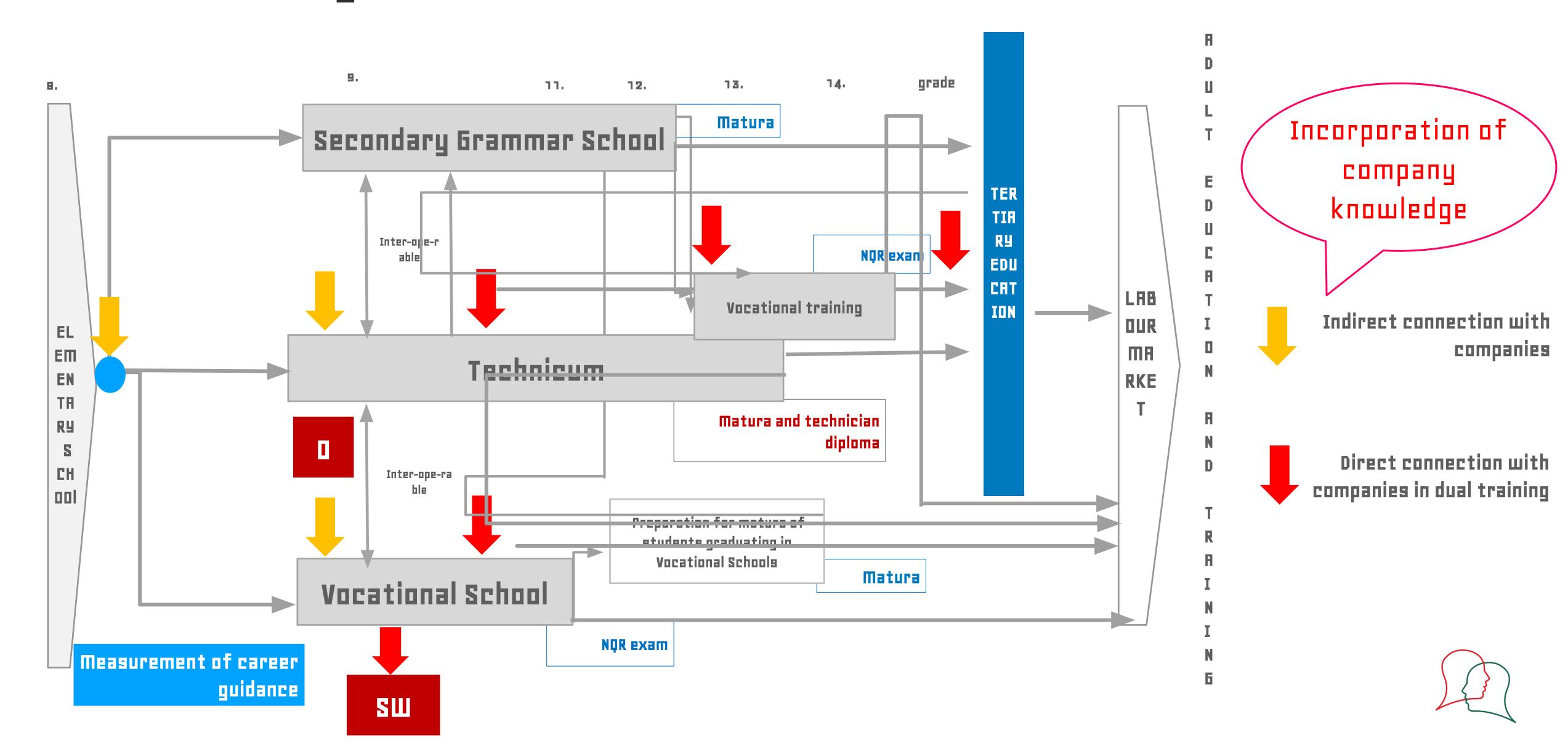
Adult training responsive to LM needs

Labour Market flexibility

- Employment rate of adult training graduates
- Number of adults in training based upon Memorandum of Understaning with foreign countries



## The new VET system: from the view of the labour market stakeholders













### Training Outcomes and Programme Requirements

# 4 new TOs and PRs

- Pedagogical assistant
- Nurse [basic level, assistance]
- Infant and child carer
- Hybrid and electronic car mechatronician

# Ongoing modifications

 Evaluation of legal approprioateness, precisions, technical modifications to support interactive training tasks

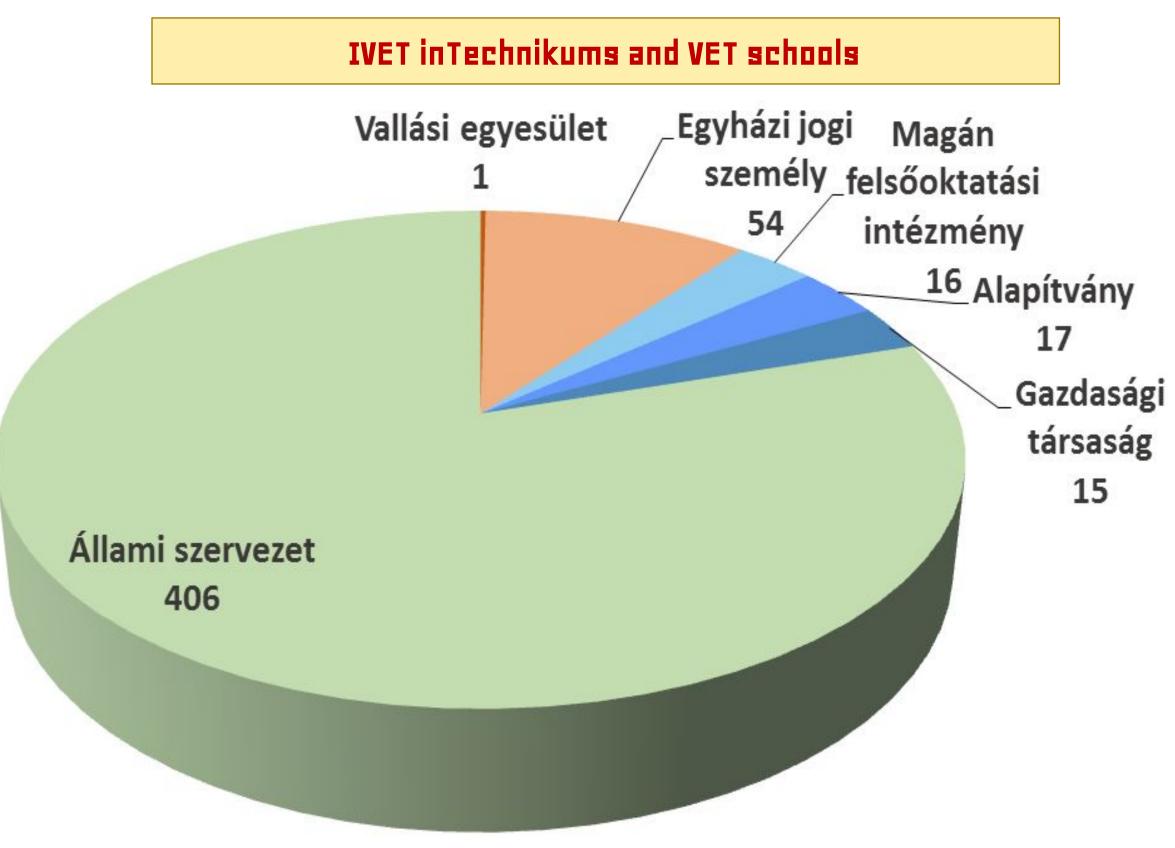
# Planned modifications

- Detailed evaluation, further modifications, training content changes
- Green skills





## IVET Schools per Maintainer



Maintainer type	Number of maintainer	Number of school	Number of pupils	Pupil rate (%)
State organisation	4	406	219 578	79,2%
Church legal entity	27	54	20 748	7,5%
Private HE institution	9	16	8 473	3,1%
Foundation, economic entity	28	32	11 520	4,2%
Church association	1	1	411	0,1%
Total .	69	509	260 730	
State orgaisation			40.045	
Ministry of Agriculture		55		
Ministry of Interior		2	488	
Ministry of Defence		1	138	
Ministry of Culture and Innovation		348	202307	
Total .		406	219 578	





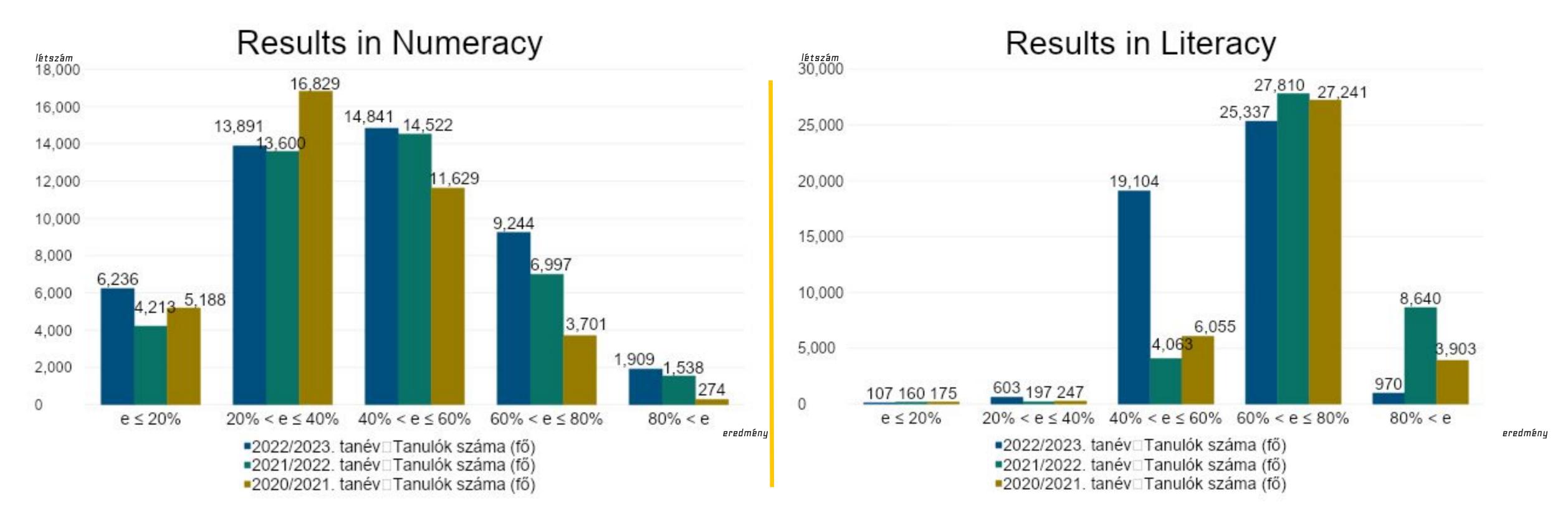








### Basic skills assessment between 2020 and 2022



Source: NOVETAL





## Preparatory years in IVET

#### FOREIGN LANGUAGE

#### Goal:

Foreign language competence development

#### Target group:

Technikum pupils

### SPRINGBOARD PROGRAMME

#### Goal:

Basic skills development

#### Target group:

Pupils above 16 not completing Lower Secondary education

#### **ORIENTATION YEAR**

#### Goal:

szakmai kompetencia-kialakítás

#### Célcsoport:

azok a tanulók, illetve képzésben résztvevő személyek, akik az általános iskola befejezése után bizonytalanok a szakmaválasztásban

#### **WORKSHOP SCHOOL**

#### Goal:

Completion of a Partial VET Qualification

#### Target group:

Pupils graduating either from Lower Secondary Education or from the Springboard Programme





### Results of the flexible learning pathways

# Goal: offer in each VET Centre







#### School years

Number of VET Centres launching the programmes

Number of schools launching the programmes

Total number of pupils

Number of Drop-outs

Drop-ourt rate [%]

2020/	2021	2021/2022	2022/2023	2020/2021	2021/2022	2022/2023	2020/2021	2021/2022	2022/2023
٦	8	19	18	32	31	33	13	35	35
2	2	25	25	46	48	54	14	58	<b>64</b>
24	<b>1</b> 8	325	187	514	682	563	128	939	719
2	3	46		114	172		14	227	
	1	14		22	25		11	24	

October 1st 2022

